

# **TECHNICAL SPECIFICATIONS - SHOWER/BASE**

## **Base 60x30 (left hand drain)**

# Product code: BT60L30

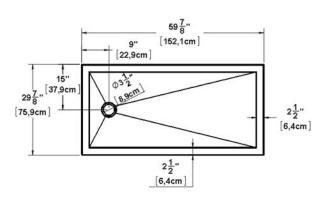


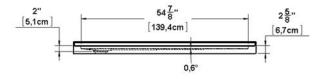
Nominal dimensions: 60" x 30" x 2.625" [152.4 cm x 76.2 cm x 6.7 cm]

### Material: acrylic

Draft revision : 20181014092000

#### **Draft and specs**







Textured floor: yes

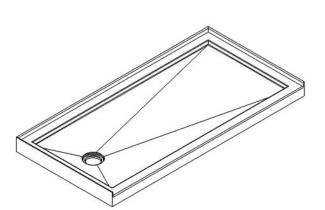
Footrest: no

Characteristics: integrated acrylic flang

## Remarks

All measures have a precision of  $\pm$  1/4" (0,63cm) If a measure is present on one side only, part is symmetrical





# Available optionsShower seat:SS16-A, SS16-BShower door :EKO60 PBSD60

Additional note(s):

**IMPORTANT NOTE :** 

Specifications, dimensions and models are subject to change. Visit our website http://www.oceania-attitude.com to access up-to-date dimensions and informations. In all cases, information on the website is the most up-to-date.

#### Head office

591, avenue des Entreprises Thetford Mines, Quebec CANADA G6H 4B2 Contact numbers

Phone : 1-877-332-4224 Fax : 1-866-460-4334 Internet

Web : Email : http://www.oceania-attitude.com info@bainsoceania.com