## **PLUS Shampoo Shelf**

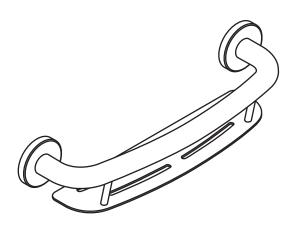
with Support Rail



#### **Technical Data Sheet**

#### **Product Specification**

The product shall be a combination shampoo shelf and grab rail. The product shall have flange covers that conceal the mounting hardware. All components of the product shall be constructed of #304 stainless steel, sutiable for use in wet environments. The grab rail portion of the product shall be 1.25" / 3.2cm in diameter. The product shall have a weight capacity of 500lbs / 227kg. Product shall comply with ADA Guidelines, specifying the structural strength of grab bars, tubs and shower seats. The grab rail shall be HealthCraft model PLUS-SHS-\_\_\_\_ (see table below for appropriate product code).



#### **Key Features**

- 2-in-1 Bathroom Accessory with with Integrated Support
- Solid Construction and Mounting
- Suitable For Use in a Wet Environment
- 500lbs / 227kg Weight Capacity

#### Codes and Standards

- ADA 609.2 Cross Section
- ADA 609.8 Structural Strength



#### **Specified Model**

Model	Finish	Material	
PLUS-SHS-BLK	Matte Black		
PLUS-SHS-BS	Brushed	#304 Stainless Steel	
PLUS-SHS-CP	Polished Chrome		

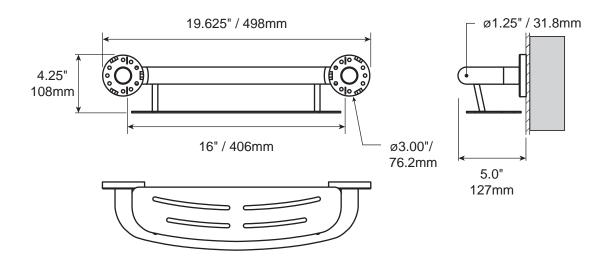
# **PLUS Shampoo Shelf**

with Support Rail



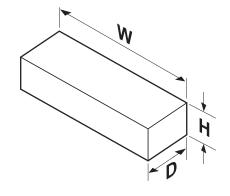
### **Technical Data Sheet**

#### **Product Dimensions**



## **Shipping Dimensions**

Model	Height (H)	Width (W)	Depth (D)	Weight
SHS	4.72" / 12.0cm	20.1" / 51.0cm	5.51" / 14.0cm	2.90lbs / 1.32kg



Page 2 of 2 Issued: August 24, 2021 Patent Pending.

www.healthcraftproducts.com Toll-free: 1-888-619-9992